



# Travel Journalism, Communication and Social Media

Module 6: Visual Elements -Travel Photos

Dr Fani Galatsopoulou, Senior Teaching Fellow and Instructor

Dr Clio Kenterelidou, Senior Teaching Fellow and Instructor

School of Journalism and Mass Communications

Faculty of Economics and Political Sciences









### License

- The educational material subjects to Creative Commons licensing.
- For the educational material, such as images, that subjects to another form of licensing, the license is explicitly referred.





### **Funding**

- This educational material has been developed as part of the educational work of the academic teacher.
- The project "Open Academic Courses at Aristotle University of Thessaloniki" has only fund the reconfiguration and reshaping of the educational material.
- The project is implemented under the Operational Program "Education and Lifelong Learning" and is co-funded by the European Union (European Social Fund) and National resources.









### **Travel Photos**

Dr Fani Galatsopoulou & Dr Clio Kenterelidou









Co-financed by Greece and the European Union

### **Module's Learning Outcomes**

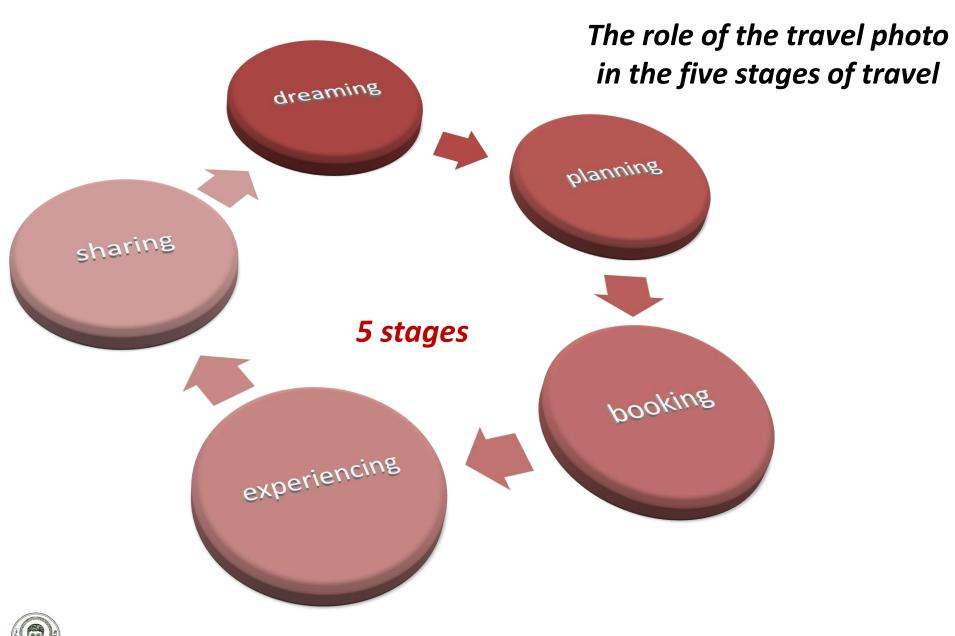
By the end of this module students will be familiar with:

 The role of the photos in travel journalism and the basic composition guidelines for travel photos.



### **Travel Photos**





- http://travel.nationalgeographic.com/
- http://www.travelphotographers.net/
- https://www.pinterest.com/thevoyaging/best-travel-photos/
- https://www.facebook.com/media/set/?set=a.124637784072.119199.254 40929072&type=3
- http://www.thisworldrocks.com/27-amazing-photos-will-make-wanttravel/
- http://www.theguardian.com/travel/photography
- http://www.lonelyplanet.com/travel-photograhy





Figure 1



Figure 2



Figure 3




Figure 4



Figure 5



Figure 6



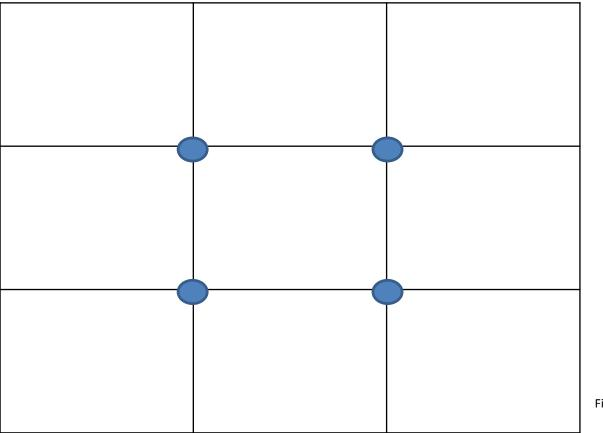
### Photography composition guidelines



10

### **Photography Composition Guidelines (1)**

#### The Rule of Thirds





#### The Rule of Thirds



Figure 8



### **Photography Composition Guidelines (2)**



**Leading Lines** 









### **Photography Composition Guidelines (3)**

#### Viewpoint



Figure 12



Figure 13



### **Photography Composition Guidelines (4)**

#### Background







Figure 15



### **Photography Composition Guidelines (5)**

#### Simplicity







### The story behind the photo...



Figure 17



# The story (1)




Figure 18



# The story (2)



Figure 19



## The story (3)




Figure 20



## The story (4)



Figure 21



## The story (5)



Figure 22



### Photoreportage-Example (1)

CHRYSSANIKOLERIPHOTOGRAPHY

#### VENICE

"Festa del Redentote", the savior of the city. This event celebrates the end of the plague of 1576, which killed 50.000, including the great painter Tiziano.

Fireworks play an important role

PROJECT TYPE travel ABOUT > PORTFOLIO > CONTACT







Figure 23







Figure 24







Figure 25







Figure 26 Figure 27





Figure 28







Figure 29 Figure 30







Figure 31





Figure 32







Figure 33







Figure 34



### Photoreportage-Example (2)

The Art of making a traditional pie in the Hillside of Peloponnese.







Figure 35

2014 © Chryssa Nikoleri

http://www.nikoleri.gr/?fluxus\_portfolio=from-hillside-to-hearth







Figure 36

http://www.nikoleri.gr/?fluxus\_portfolio=from-hillside-to-hearth







Figure 37

http://www.nikoleri.gr/?fluxus\_portfolio=from-hillside-to-hearth





Figure 38

http://www.nikoleri.gr/?fluxus portfolio=from-hillside-to-hearth

Read the online article <a href="http://www.afar.com/magazine/from-hillside-to-hearth">http://www.afar.com/magazine/from-hillside-to-hearth</a>



#### **Creative Task**

Choose an event in your hometown and try to present it to us in a sequence of Photos like a Photo Reportage.

Write an appropriate title, a lead paragraph and if you like a small (50 w.) text below each photo.

Use a photo platform to upload it and post the link on our FB group.

And...let us post comments!



### **Photography Workshop**

With Chryssa Nikoleri



### References (figures)

Pictures 1-22: Photos from Mpikogiannis archive, use under permission.

Pictures 23-34. Photos from Chryssa Nikoleri. <a href="http://www.nikoleri.gr/?fluxus">http://www.nikoleri.gr/?fluxus</a> portfolio=venice , use under permission.

Pictures 35-38. Photos from Chryssa Nikoleri. <a href="http://www.nikoleri.gr/?fluxus\_portfolio=from-hillside-to-hearth">http://www.nikoleri.gr/?fluxus\_portfolio=from-hillside-to-hearth</a>, use under permission.







### **End of Module 6**

Edit: <Giomelakis Dimitrios>

Greece Thessaloniki, Spring Semester 2013-2014





Co-financed by Greece and the European Union



